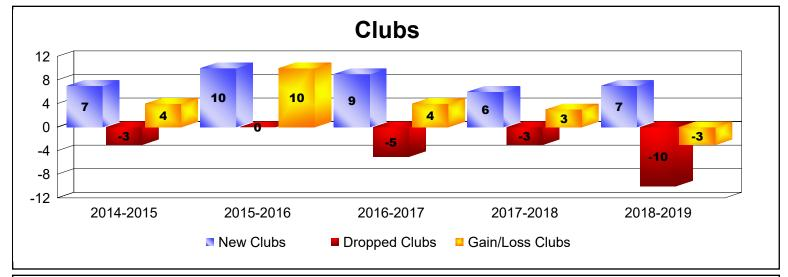
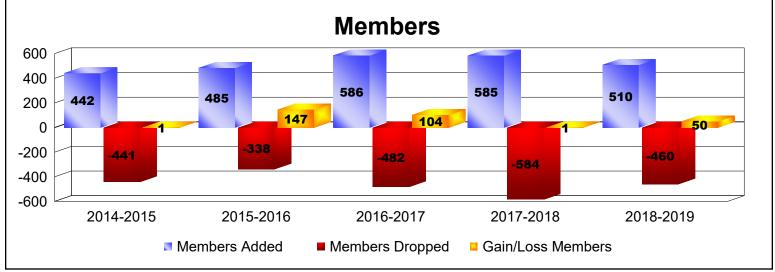
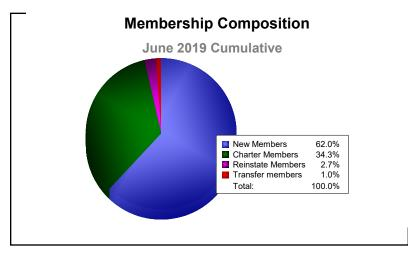
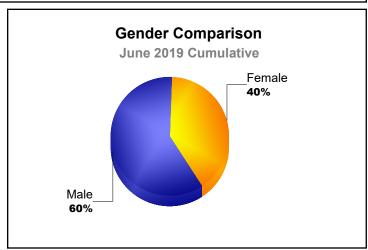
District 404 B2 As of June 2019 Cumulative

| Year | New Clubs | Dropped Clubs | Gain/ Loss Clubs | New Members | Charter Members | Reinstate Members | Transfer Members | Total Member Added | Total Members Dropped | Gain/ Loss Members |
|-----------|--------------|------------------|------------------------|----------------|--------------------|----------------------|---------------------|--------------------------|-----------------------------|--------------------------|
| 2014-2015 | 7 | -3 | 4 | 246 | 165 | 29 | 2 | 442 | -441 | 1 |
| 2015-2016 | 10 | 0 | 10 | 246 | 219 | 18 | 2 | 485 | -338 | 147 |
| 2016-2017 | 9 | -5 | 4 | 367 | 195 | 16 | 8 | 586 | -482 | 104 |
| 2017-2018 | 6 | -3 | 3 | 390 | 155 | 36 | 4 | 585 | -584 | 1 |
| 2018-2019 | 7 | -10 | -3 | 316 | 175 | 14 | 5 | 510 | -460 | 50 |
| Average | 8 | -4 | 4 | 313 | 182 | 23 | 4 | 522 | -461 | 61 |









MBR0065 Page 1 of 1 10/23/2019 1:29:20PM